
DIDO-E ECG

Flush mounted enclosures with super thin design, metal or plastic door Distribution boards for installation in hollow walls by IEC 60670-24

DISTRIBUTION BOARDS







BOX

Flush mounted distribution boards

Flush mounted enclosures with super thin design (metal or plastic door) DIDO-EECG



Description

 $DIDO\ ECG\ are\ flush-mounted\ compact\ distribution\ boxes.\ They\ are\ suitable\ for\ installation\ in\ homes,\ schools\ and\ commercial\ buildings.$

Main characteristics:

- Class II, double insulated
- Cable entrance from top or bottom
- Device cover with opening for 12 modules per row + 2 blended(can be removed). Can be sealed
- Thin design, 88mm depth in wall and 7mm outside the wall.
- Color: White RAL 9003

Enclosures are completely assembled with all necessary parts, such as:

- DIN rail
- Insulated terminals, neutral and ground
- Covers for free space
- Needed installation accessories for concrete and hollow walls
- Instruction manual



Flush mounted distribution board - metal door, white						
Туре	Code No.	Number of modules	Weight	Packaging	Rows	
ECCA	004404035	42 - 2	[g]	[pcs]	4	
ECG14	001101025	12+2	2000	1/1	ı	
ECG28	001101026	24+4	2500	1/1	2	
ECG42	001101027	36+6	3000	1/1	3	
ECG56	001101028	48+8	3500	1/1	4	

*Rear side plastics conforms 650°C glow wire test; enclosures conforming 850°C glow wire test according to 60670-24, demand for hollow wall installation, can be ordered separately

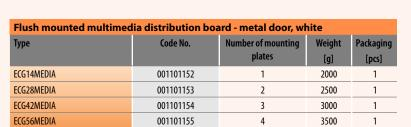
Distribution boards

Flush mounted distribution board - plastic door - transparent						
Туре	Code No.	Number of modules	Weight	Packaging	Rows	
			[g]	[pcs]		
ECG14PT	001101180	12+2	1900	5	1	
ECG28PT	001101181	24+4	2400	5	2	
ECG42PT	001101182	36+6	2900	5	3	

^{*}Rear side plastics conforms 650°C glow wire test (not appropriate for wooden or hollow walls - IEC 60670-24)

ENCLOSURE FOR MULTIMEDIA AND COMMUNICATION DEVICES


- Telephone connection
- Modems and routers (for wireless use plastic door!)
- Antenna, cable or satelite TV connection
- Included perforated mounting plate (zinc plated steel),
- Included installation accessories for concrete and hollow walls



^{*}Rear side plastics conforms 650°C glow wire test; enclosures conforming 850°C glow wire test according to 60670-24, demand for hollow wall installation, can be ordered separately

Flush mounted multimedia distribution board - plastic door - transparent						
Туре	Code No. Number of n		Weight	Packaging		
		plates	[g]	[pcs]		
ECG14MEDIAPT	001101186	1	2000	5		
ECG28MEDIAPT	001101187	2	2500	5		
ECG42MEDIAPT	001101188	3	3000	5		

^{*}Rear side plastics conforms 650°C glow wire test (not appropriate for wooden or hollow walls - IEC 60670-24)





Distribution boards for installation in hollow walls by IEC 60670-24 DIDO-E ECG_H

Description

DIDO ECG are flush-mounted compact distribution boxes. They are suitable for installation in homes, schools and commercial buildings.

Main characteristics:

- Class II, double insulated
- Cable entrance from top or bottom
- Device cover with opening for 12 modules per row + 2 blended(can be removed). Can be sealed
- Thin design, 88mm depth in wall and 7mm outside the wall.
- Color: White RAL 9003

Enclosures are completely assembled with all necessary parts, such as:

- DIN rail
- Insulated terminals, neutral and ground
- Covers for free space
- Needed installation accessories for concrete and hollow walls
- Instruction manual



Flush mounted distribution board with metal door						
Туре	Code No.	Number of modules	Weight [g]	Packaging [pcs]	Rows	
ECG14H	001101160	12+2	2000	1/1	1	
ECG28H	001101161	24+4	2500	1/1	2	
ECG42H	001101162	36+6	3000	1/1	3	
ECG56H	001101163	48+8	3500	1/1	4	

Conforms 850°C glow wire test according to IEC60670-24 for hollow wall installation

Accessories





Accessories DIDO ECG						
Туре	Description	Code No.	Weight	Packaging		
			[g]	[pcs]		
ECGLK-p	Plastic lock, including 2 keys	001101150	20	1		
ECGLK-m	Metal lock, including 2 keys	001101151	20	1		
E-KEY	Universal key for all DIDO-E locks	001101059	10	1		
ECGBR*	Connecting brackets	001101175	100	1		
PST-UNI	Terminal	001101051	100	1/25		
MP-E	Modular cover	001101052	26	10/500		

^{*1} set includes 1 pair of brackets needed to mechanically connect two distribution boards PST-UNI is an extra insulating terminal (2x15)

Technical data

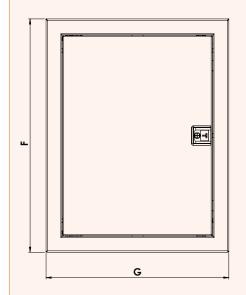
Technical data	
Degree of protection	IP 40
Colour	white, RAL 9003
Insulation class:*	
Standard	IEC60670-24
Installation temperature	-25°/+60°C
Halogen free	✓
Terminal holder	Self extinguish material

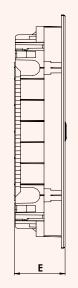
^{*}not valid for ECG MEDIA

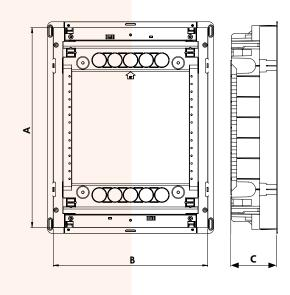
Number of N - PE terminals:				
ECG14	2x10 10 PE / 10 N			
ECG28	2x13 13 PE / 13 N			
ECG42	2x15 15 PE / 15 N			
ECG56	2x20 20 PE / 20 N			

- ECG14, ECG28, ECG42 have 1 additional free space to build in an extra PST-UNI terminal.
 ECG56 has 3 additional free spaces to build in up to 3 extra PST-UNI terminals.

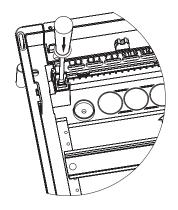
Dimensions							
type		Dimensions					Max. allowed power losses when Max. number of devices are installed
	Α	В	C	E	F	G	Pde
ECG14	274 mm	306 mm	88 mm	96 mm	317 mm	346 mm	31W
ECG28	399 mm	306 mm	88 mm	96 mm	442 mm	346 mm	40W
ECG42	549 mm	306 mm	88 mm	96 mm	592 mm	346 mm	50W
ECG56	673 mm	306 mm	88 mm	96 mm	717 mm	346 mm	60W



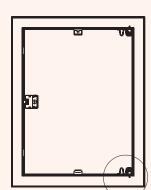




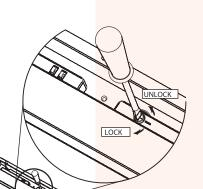
Advantages



Easy terminal mounting

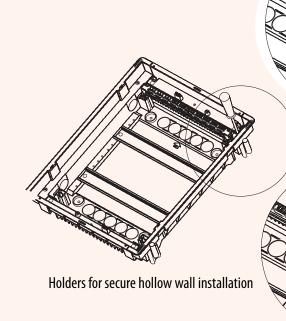


Left or right door mounting

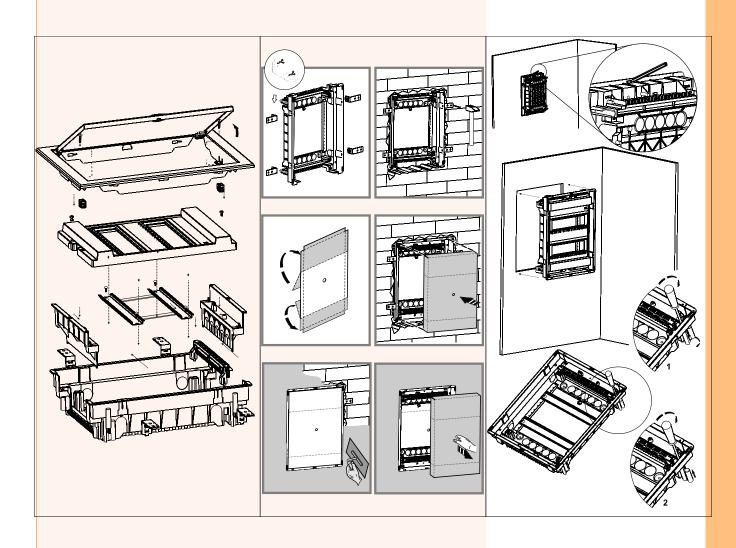


PUSH PUSH

Easy cover and door mounting



Installation marking slots for hollow walls



Note	es