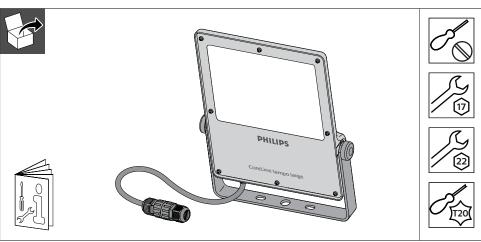
PHILIPS

CoreLine tempo large

BVP130



















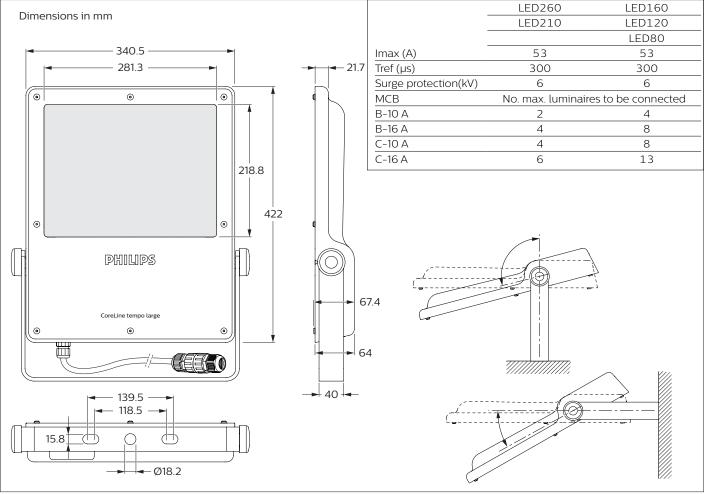


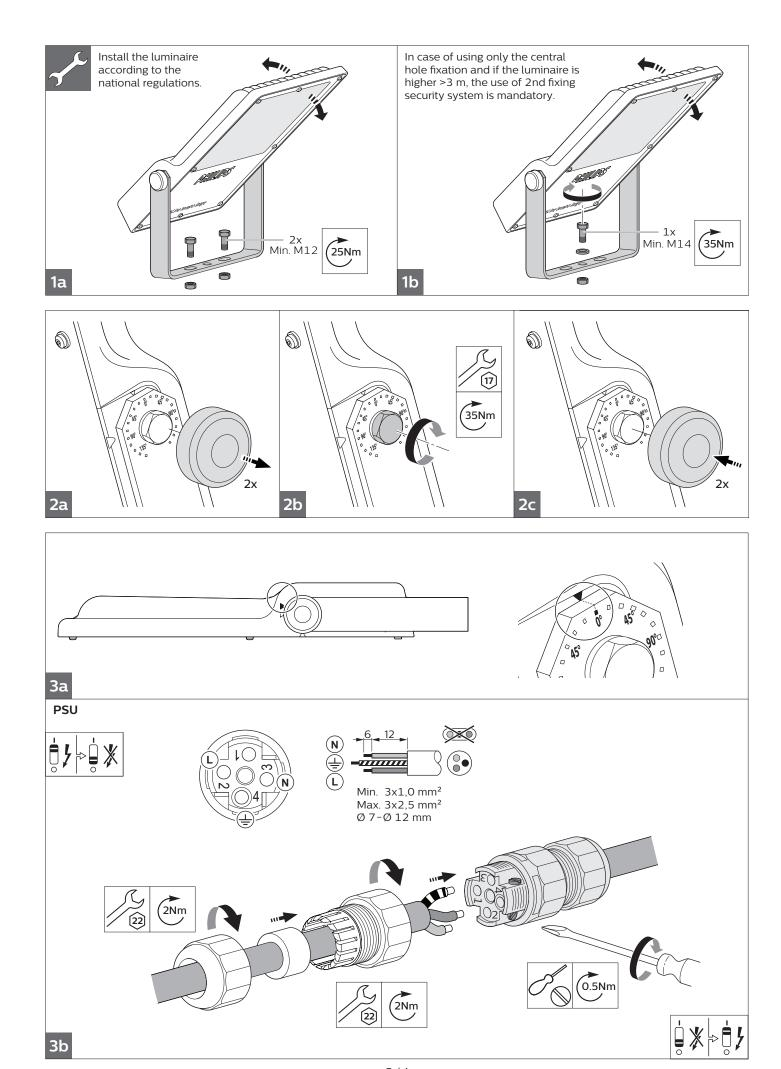


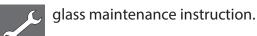


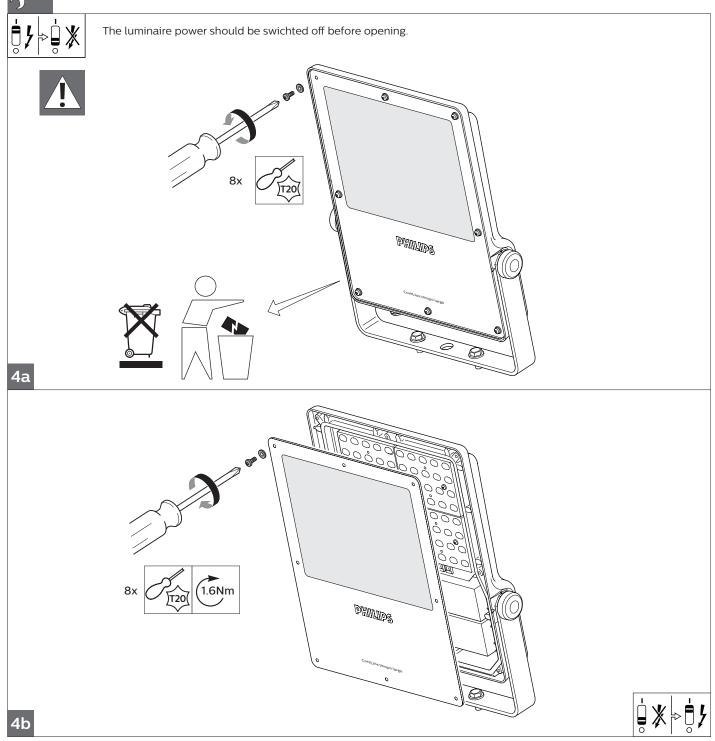


	Luminaire Flux (lm)	Power (W)	Beam	→□ m²	kg
BVP130 LED260/740 A	26000	217	– Asymmetric –	0.15	7.5
BVP130 LED210/740 A	21000	162			
BVP130 LED160/740 A	16000	120			7
BVP130 LED120/740 A	12000	93			
BVP130 LED80/740 A	8000	60			
BVP130 LED260/740 S	26000	217	Symmetric		7.5
BVP130 LED210/740 S	21000	162			
BVP130 LED160/740 S	16000	120			7
BVP130 LED120/740 S	12000	93			
BVP130 LED80/740 S	8000	60			

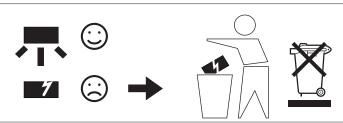












- The light source contained in this luminaire shall only be replaced by the manufacturer or his service agent or a similar qualified person.
- The luminaire shall be installed or maintained by a qualified electrician and wired in accordance with the latest IEE electrical regulations or the national requirements.
- If the external flexible cable or cord of this luminaire is damaged, it shall be exclusively replaced by the manufacturer or his service agent or a similar qualified person in order to avoid a hazard.
- Outdoor use only.



© 2016 Philips Lighting Holding B.V.

All rights reserved. Reproduction in whole or in part is prohibited without the prior written consent of the copyright owner. The information presented in this document does not form part of any quotation or contract, is believed to be accurate and reliable and may be changed without notice. No liability will be accepted by the publisher for any consequence of its use. Publication thereof does not convey nor imply any license under patent—or other industrial or intellectual property rights.

Philips Lighting Holding B.V. The Netherlands